Weekly Timetable of Activities

Here are the activities to complete each day this week. When you have finished please take a photograph (or scan) and upload it to your 'Work' folder on Purple Mash so your teacher can see it.

Please click the links to the videos and use the password for this provided in an email on Purple Mash.

There will also be some assembly videos available from Mrs Norden and other members of staff throughout the week.

F	Reading Activities for the Week		
Book of the Week	Books for Children to Read		
Please watch the video every day and then complete the activity. By reading the book every day your child will develop their story language and vocabulary.	Please log on to <u>https://connect.collins.co.uk/school/teacherlogin.aspx</u> Using login details		
Discuss What different things did Dave do with Dogger? Why did they hang Dogger on the washing line?	Username: <u>parents@harpercollins.co.uk</u> password: Parents!21		
Why was Dave quiet when they get home? What does the word 'anxiously' mean? What did Bella do that was kind? How did Dogger end up at the School Fair? What is your favourite toy? How would you feel if you lost it? What would you say to Bella at the end?	We have selected 3 books for each year group. You can find them by using the search function on the website and typing in the title. The books cover 3 different levels across the year group. We would recommend starting with the first level for your child's year group and then adjusting as needed. This will ensure your child's reading confidence is protected. If you require some support or find that none of the selected books are right for your child's reading level then please contact us.		
<u>Activity</u> Can you write a thank you letter from Dave to Bella?	Please read the books without sound turned on your device. The books are read aloud by the programme but it would be better if your child had a go at reading it themselves first.		
Story read aloud (a few different versions) https://www.youtube.com/watch?v=jNOYgRf5jes	Year 1Year 2Red – HomesOrange - A Letter to New ZealandYellow – Around the WorldTurquoise – Africa's Big Three		
https://www.youtube.com/watch?v=DONW86TFiE8 https://www.youtube.com/watch?v=0n_htBjw1ZY	Blue – Bert's Band White - Fossils		
Mrs Norden is also going to be doing live reading sessions on Wednesday and Friday at 2pm.			

Monday					
M	Maths		h/Writing	Art	
WATCH <u>https://vin</u>	WATCH https://vimeo.com/508876115		imeo.com/508862684	You are going to use your learning about Aboriginal symbols from last week to help you create a piece	
Year 1 After watching the video about measuring length complete the activity in Resource 1.	Year 2 After watching the video about measuring length complete the activity in Resource 2. You can play the game from the video here: <u>https://www.topmarks.co.u</u> <u>k/maths-games/measuring- in-cm</u>	Year 1 Choose your favourite Dreamtime story and make a story plan. You can use the plan template in Resource 3 to help you.	Year 2 Make your own Dreamtime story plan. You can use the plan template in Resource 3 to help you. Will your character gain something as a reward for being kind, resilient or helpful? Will your character lose something for being selfish or greedy?	of artwork. You will also use some of the pointillism work from a few weeks ago to create an aboriginal dot painting. This video will help you https://www.youtube.com/watch?v=8RZzLEoMCQE Don't worry if you don't have paints. You could use felt tips or colouring pencils instead. What symbols will you include in your artwork?	

	Tueso	day	
Maths	English/Writing	Ph	onics
10 for 10 – see Resource 4 You have 10 minutes to complete the 10 questions. You need to try to do it all by yourself! How quickly can you do them? Continue to practise	Watch <u>https://vimeo.com/508869211</u> Make a book following the instructions in Resource 5 or your own design.	Watch Year 1 <u>https://vimeo.com/508502043</u> Year 2 <u>https://vimeo.com/508502284</u> Phonics play login if you would like to play some phonics games Username: jan21 Password: home	
any of the ones you found tricky.	Using your plan from yesterday write your Dreamtime story. Year 1s this will be a retelling of a Dreamtime story we have already read. Year 2s have a go at writing your very own Dreamtime story. Don't forget to use adjectives or expanded noun phrases and story language to make your Dreamtime story exciting to read.	Year 1 This week we are learning the different ways to spell the sound oo. We can spell it using these 3 graphemes: oo ew u_e ue Tasks: 1. Practise spelling words every day June, use, grew, blue, spoon, moon 2. Complete the sheet in Resource 6. 3. Use the words from the sheet or your spelling words to write sentences	Year 2 This week we are learning to add the suffix –ly to adjectives to make adverbs. Rules for adding the suffix –ly. • Add ly. • Change the y to i and add ly. • Drop the le and add ly. Independent work 1. Practise the spelling words every day quickly, slowly, silently, gently, angrily, happily, quietly, horribly 2. Use the adverbs from the jungle picture and write sentences. 3. Complete Wanda's spell (Resource 7) Please also complete the comprehension in Resource 17.

	Wednesday	
Maths	English/Writing	Computing
Watch	Year 1	Watch
https://vimeo.com/508868303	Can you add some pictures to go with your story?	https://vimeo.com/508501845
Year 1	Can you add a front cover to your book?	Go to https://beebot.terrapinlogo.com/
After watching the video about	Have you remembered a title?	Use the Shapes, Colours and size mat.
measuring weight and mass	Who is the author?	Can you write an algorithm using the arrows to guide the Beebot
complete the activity in Resource 8.		from the yellow rectangle to:
	Year 2	- The large blue square
Year 2	Use a polishing pen (coloured pen) and edit your work.	- The medium green square
After watching the video about	There is an example of this in Resource 10.	- The large yellow triangle
measuring weight and mass	Read your work aloud and tick off each part of the	Don't forget to write down your algorithm and debug as you go.
complete the activity in Resource 9.	 checklist once you've done it. You need to check: Capital letters Full stops Do your sentences all make sense? Have you missed out any words? Check tricky word spellings using your spelling mat Can you add any expanded noun phrases or adjectives? 	If you'd like an extra challenge have a go at completing the Go Kart Rally mat using an algorithm to go from start to finish.
	Finally, add pictures and a front cover to your book. Have you remembered a title? Who is the author?	If the website does not work there is an apple and android app available to download for use on a tablet. Google playstore <u>https://play.google.com/store/apps/details?id=com.tts.beebot&hl=e</u> <u>n_GB≷=US</u>
		Apple App store <u>https://apps.apple.com/gb/app/bee-bot/id500131639</u> If you have any problems with this please email Miss Lawton on Purple Mash.

		Thursday	
Ma	aths	Science	PE
Wa	atch	Watch	Have a look at Mrs Turian's 'PE Remote
https://vimeo.	<u>com/508876820</u>	https://vimeo.com/508501745	Learning' document and choose an activity to do.
Year 1	Year 2	After watching Mrs Kellam's video use Resource 13 to	
After watching the video	After watching the video	complete the tasks below.	
about measuring capacity	about measuring capacity		
and volume complete the	and volume complete the	Year 1	
activity in Resource 11.	activity in Resource 12.	Choose 2 of the animals and label the different body	
		parts.	
		Write a sentence to tell us something that is the same	
		about the animals and something that is different.	
		Year 2	
		Choose 4 animals and label the features of the animals.	
		Write a sentence to tell us something that is the same	
		and something that is different about the animals	

Friday Live Zoom Sessions: Otters – 9:15, Foxes 10:15, Squirrels 10:45 (the log in details are always the same)			
Ma	aths	English/Writing	PSHE
Year 1 Use what you have learnt this week and your problem solving skills to complete the activity in Resource 14.	Year 2 Use what you have learnt this week and your problem solving skills to complete the activity in Resource 15.	English/Writing WATCH https://vimeo.com/508863662 We have learnt about buildings and their uses in Swavesey and travelled around Australia looking at the physical features of the land. Today we are going to look at those features on maps and see the symbols (pictures that are used) to show us where they are. You will need to design an island (land with water all around it) with symbols and a key. You can use Resource 16 or design your own.	PSHEWatch https://vimeo.com/508501636Think about your community and why it is special to you.Start with your house in the middle of a piece of paper.Around the outside include different parts of your community that you enjoy and that make your community special.You could draw or use photos but please add some labels and detail about why some of the places are special.
			Extra story time video with Mrs Kellam https://vimeo.com/508501432

Topic Homework


If you would like any more activities to complete, don't forget about our Topic Homework grid below.

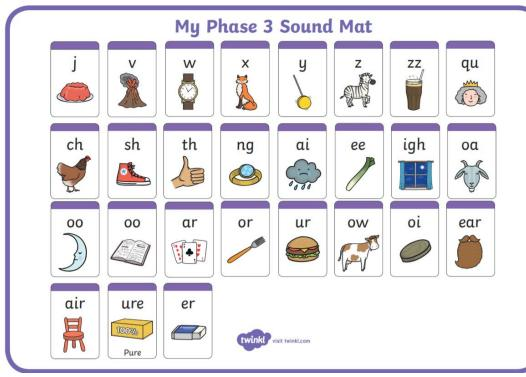
Around the World Homework Book

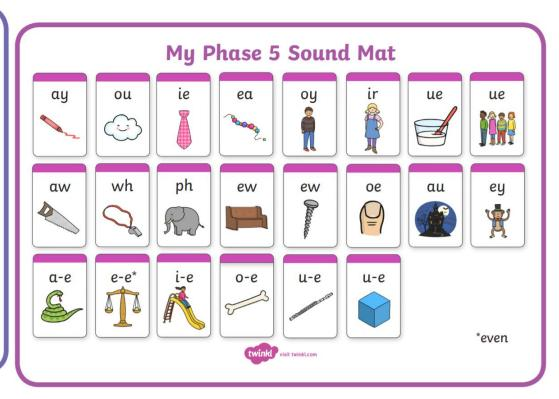
Please use the grid below to choose activities you wish to engage with at home. Any activities you choose to do at home will support your child's learning and can be shared with your child's class teacher on Purple Mash.

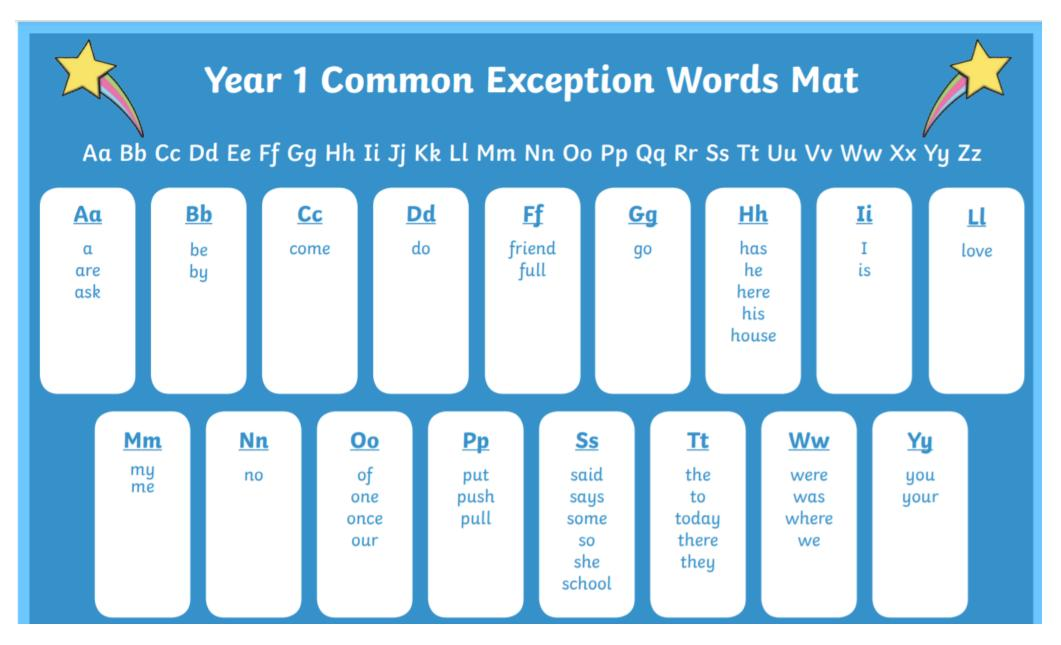
Design a front cover	What would you wear?	Big or small?	Sports	7 Wonders of the World
Use your creative art skills	Choose a country and find	Which is the biggest	Find out about a sport that	What and where are the 7
to design the front cover	out about its Traditional	country you can find?	is popular in another	wonders are the world?
for a story or non-fiction	costume.	Which is the smallest?	country and write	What makes them special?
book. Keep it in the Around	How is it different/ the		instructions on how to play	What do you know about
the World theme!	same to the way you dress?	What can you find out	it. Can you teach someone	them?
(We are learning about		about the population of	at home and take photos of	
Australia before half term	Create a labelled picture.	different countries?	you playing together?	
and Mexico after half				
term)				
Food research	<u>Country fact file</u>	Elags	Holiday postcard	Hello/ Goodbye
What food grows in	Make a fact file about a	Research flags of the	Create a postcard	Make a list of the words
different countries? Why	country you have visited	world. Which do you like	imagining you are on	for Hello and Goodbye in
do you think some food	using information you have	best? Why?	holiday. What can you see?	other languages.
grows in some countries	found out.		Hear? How do you feel?	Can you practise saying
and not in others?		Design your own flag.	What did you do?	them?
Learn a song or dance	Make an instrument	Aeroplanes	Design a boomerang	Animal Top Trumps
from another country	Look at the variety of	Can you make a model of	Make a boomerang for	There are lots of species of
Can you learn a dance	instruments around the	an aeroplane? You can use	yourself. What will you	animals in Australia that
from another country? You	world.	recycled materials,	make it from? How will	can't be found anywhere
could video it and upload it	Use whatever materials you	construction kits or	you decorate it?	else in the world. Can you
to Purple Mash.	can find and make your	playdough (or anything else		design and make Top
	own instrument	you can think of)		Trump cards for them?

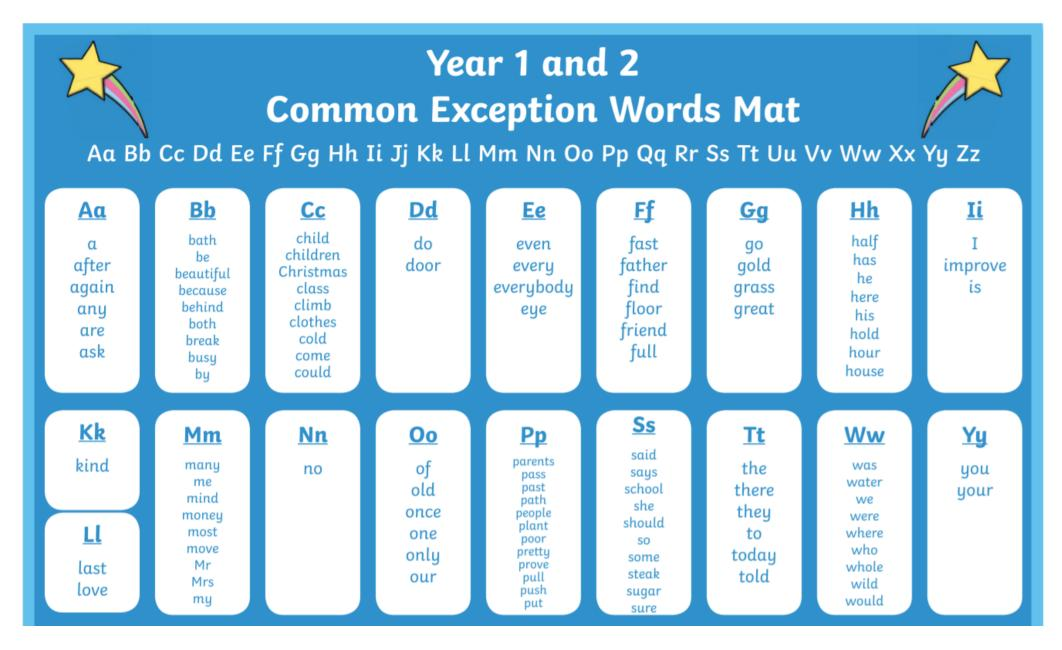
Resources



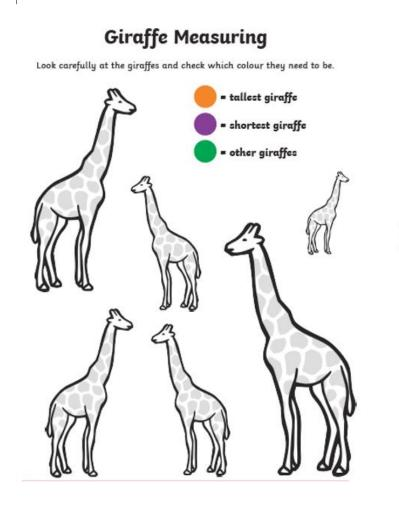








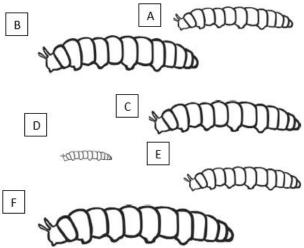
Resource 1: Monday Year 1 Maths Length



Look carefully	at the caterpillars.
----------------	----------------------

Which is the longest? label it.

Which is the shortest? Label it.



	aterpillar <mark>A</mark> lon	
sho	orter than cater	pillar
Β?	How do you ki	now?
		6

Look around your house/classroom.

Find 2 objects that are *shorter* than your pencil.

1._____ 2.____

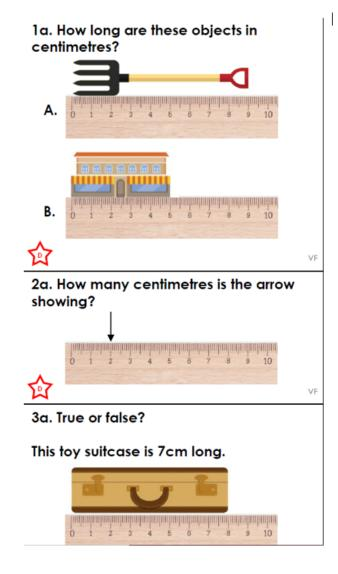
Find 2 objects that are *longer* than your pencil.

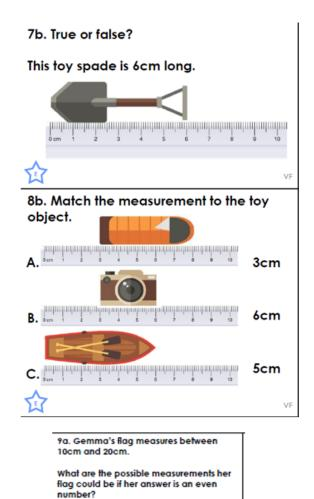
1._____ 2.____

What is the **shortest** object you found?

What is the longest object you found?

Resource 2: Year 2 Monday Maths Measuring Length





Look around your house/cl	assroom.	
A) Find 2 items about 10 cn	n long.	
1	2	
B) Find 2 items about 20 cn	n long.	
1	2	
C) Choose 3 items between	10 and 20 cm in length.	
Which is the longest?		
Which is the shortest?		
How do you know?		

Use your ruler to measure your pencil in centimetres (cm).

How long is your pencil?

Can you use your ruler to find anything else in your house or classroom that is the same length as your pencil?

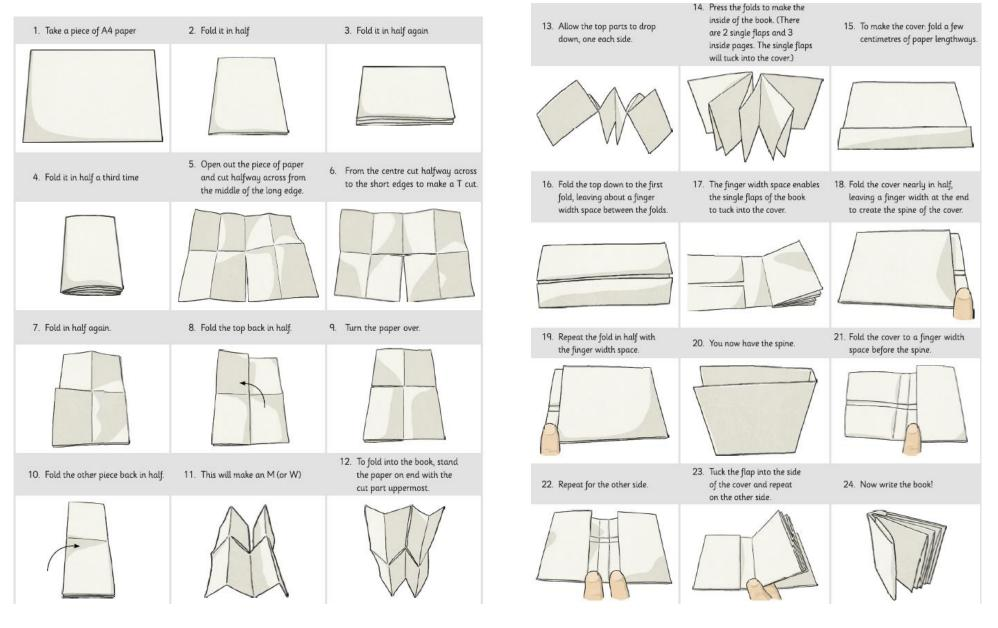
Resource 3: Monday Dreamtime Story Panning Template

What did the animal look like at the beginning?	What was the problem?	What happened to the animal?	What did the animal look like at the end?


Resource 4: 10 for 10

Year 1	Year 2
What day comes <i>after</i> Monday?	How many days are there in a week?
If today is Sunday what day was it yesterday?	How many months are there in a year?
What day will it be tomorrow?	What is the 4 th month of the year?
The time on the clock is	The time on the clock is
$\begin{array}{c} 101 \\ 9 \\ 8 \\ 7 \\ 6 \\ 5 \end{array}$ The time on the clock is	The time on the clock is
The time on the clock is	The time on the clock is
$ \begin{array}{cccccccccccccccccccccccccccccccccccc$	The time on the clock is
The time on the clock is	The time on the clock is
B 6 5 The time on the clock is	The time on the clock is
What day of the week begins with a W?	11^{11} 12^{1} 1^{2} 1^{2}
How many days are there in a week?	The time on the clock is

Resource 5: How to make a book

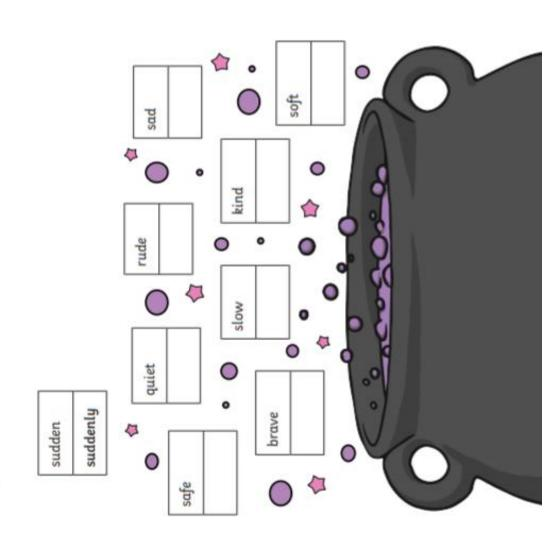


Resource 6: Year 1 Phonics

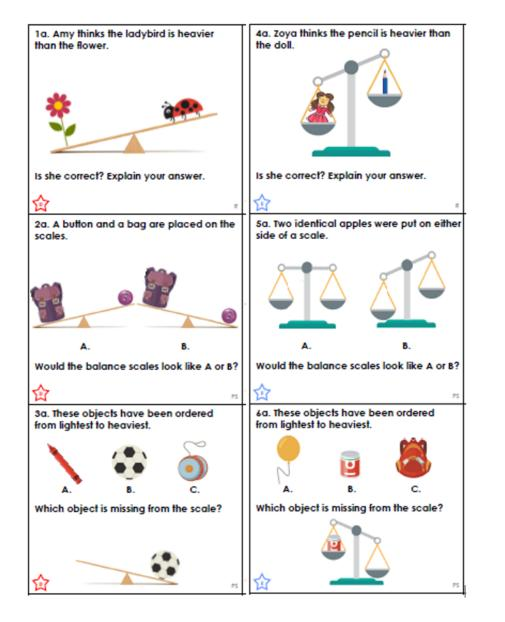




in the cauldron changes the words by adding the suffix -ly. Write what the word will become after it comes out of the cauldron. The first one has been Wanda the Witch is casting a spell. She wants to change adjectives (words that describe nouns) into adverbs (words that describe verbs). The potion done for you.



Resource 8: Wednesday Year 1 Maths



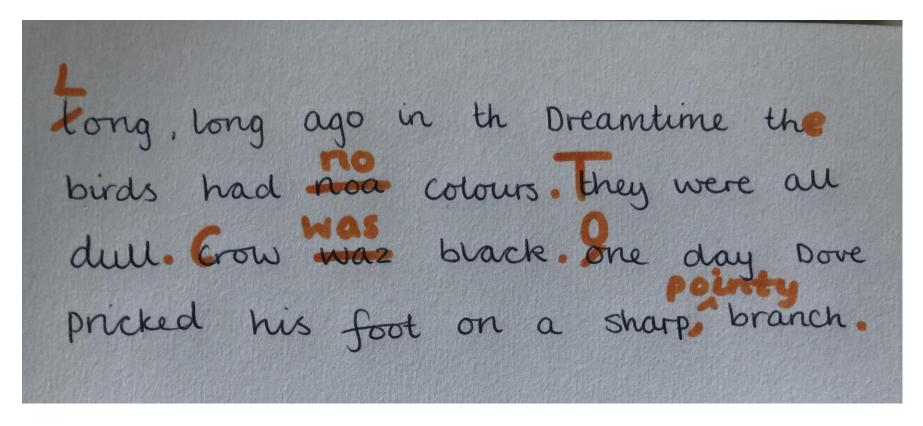
Look around your house/classroom. A) Find 2 objects. Complete the sentence..... The is *heavier* than the ______. B) Find 2 different objects. Complete the sentence..... The ______ is *lighter* than the ______. C) Think carefully and complete the sentence.... I am heavier than . _____ is heavier than me. C) Think carefully and complete the sentence.... is lighter than a full tin of beans. A full tin of beans is *lighter* than .

Resource 9: Year 2 Maths Wednesday

Look around your house/classroom. A) Find 3 objects. Complete the sentences			5a. Draw lines to show which side of the balance the objects belong.	4b. Complete the missing numbers on the scale.		
The	is <i>heavier</i> than the		<i>*</i> ())	75 0 5 70 10 65 15		
	The	is the heaviest .		55 50 50 45 50 30 30 30		
B) Find 3 <u>different</u> objects.			☆ VF			
The is <i>lighter</i> than the		6a. Use the words 'more' or 'less' to complete the sentence.	5b. Join the matching pairs.			
	The	_ is the <i>lightest</i> .		10g 10g		
C) Think carefully and compl	lete the sentences		A pair of shoes weighs than a pair of socks.	$\begin{array}{c} 2g \\ 2g $		
I am heavier than	and					
	is heavier than	me.	7a. Order these objects from heaviest to lightest.	2g 10g ? twenty- four grams		
The heaviest thing I can thin	k of is	·		6b. How much do these items weigh?		
C) Think carefully and compl	lete the sentences		с	_ الم		
A full tip of boops is <i>listene</i> t		a full tin of beans.		$\begin{array}{c ccccccccccccccccccccccccccccccccccc$		
A full tin of beans is <i>lighter</i> t	nan					

is about the same as a full tin of beans.

Resource 10: Example of using polishing pen to edit work



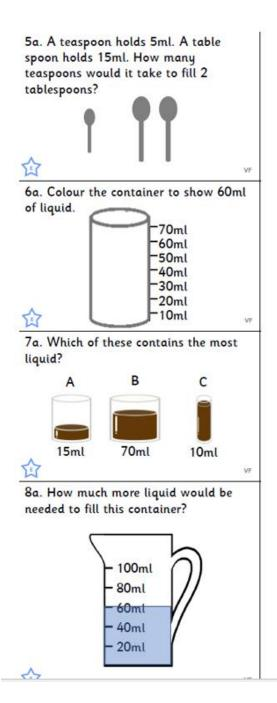
Resource 11: Thursday Year 1 Maths		
Look around your house/classroom.	5a. Tick the box which best describes the volume of the jug below.	4a. Sam emptied the sauce bottle into these egg cups. The sauce bottle was full.
A) Find 2 things that are full.	VID	
1		
2	nearly	
How do you know?	empty nearly full half full	True or false? The capacity of the sauce bottle is 7 egg cups.
	6a. True or false? The glass below is	(YF)
B) Find 2 things that are empty.	nearly full.	5a. Sally emptied the water from the vase into the glasses. The vase was full.
1		🔽 🗎 🗍 A 📔
2		
How do you know?		
	VF	Complete the sentence.
Look carefully at the pictures of the cups.	7a. Which sentence is correct?	The capacity of the vase is glasses.
Complete the sentences using the words Full, half full, quarter full, empty		
Cup A is		6a. A bottle of soda can be filled using
Cup B is	1. The volume of jug B is less than jug A.	this many scoops.
Cup C is	2. The capacity of jug A is equal to jug B.	
Cup D is	Ŷ.	🞽 🦳 🍯
	8a. Complete the sentence.	Circle the objects that have a larger capacity than the bottle of soda.
	is	kettle
		flask 7 scoops
	greater than less than	
A B C D	\\$P	mug 💭 3 scoops

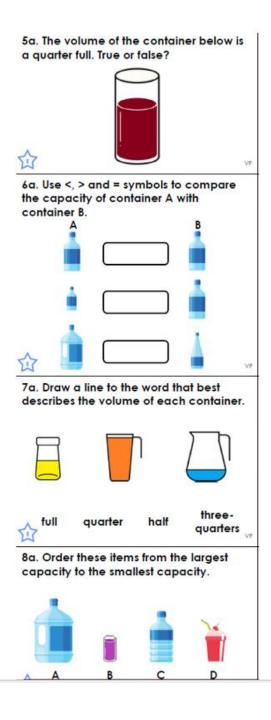
Resource 12: Thursday Year 2 Maths


Look around your house/classroom.

4)	Find 3 things that are full. How do you know?
1	
2	
3	
	Find 3 things that are empty. How do you know?
1	
2	
С	


	A	В	С	D	E
Look carefully at the pictures of the cups. Order them by the amount they have in t					F 7
Use the words Full, half full, quarter full, empty, least full, most full					
		\square	Ph	6	
	Bask I		P	$\int D$	
					-







Resource 13: Thursday Science





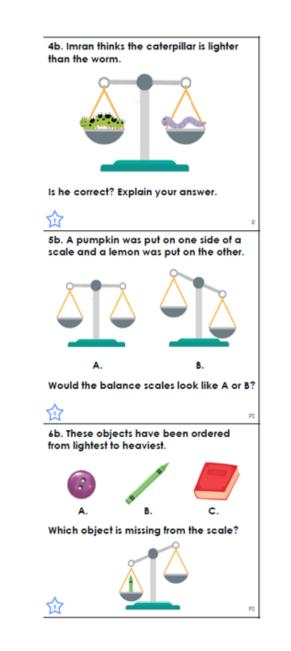






Resource 14: Friday Year 1 Maths





Resource 15: Friday Year 2 Maths

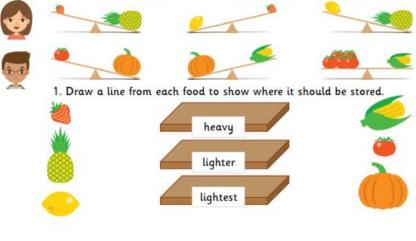
Smooth Operators

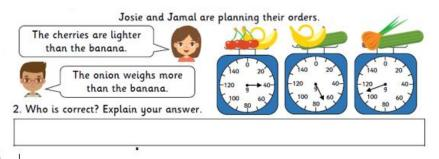
Josie and Jamal are running smoothie stalls at the school fayre. Josie is selling ice cold fruit smoothies and Jamal is selling healthy vegetable smoothies.



Time to set up their stalls. The children must decide which fruit or vegetable goes on each shelf. The top shelf holds the heavy food, the middle shelf holds the lighter food and the bottom shelf holds the lightest food.

Use the scales to help you decide which fruit goes on which shelf.





Find a present that has a length of 6cm.

1. Tiana thinks that she has found the right present. Is she correct? Explain why.



Sam thinks he has found the right present. Is he correct? Explain why.





Find the tallest party hat for Toby to wear at the party.

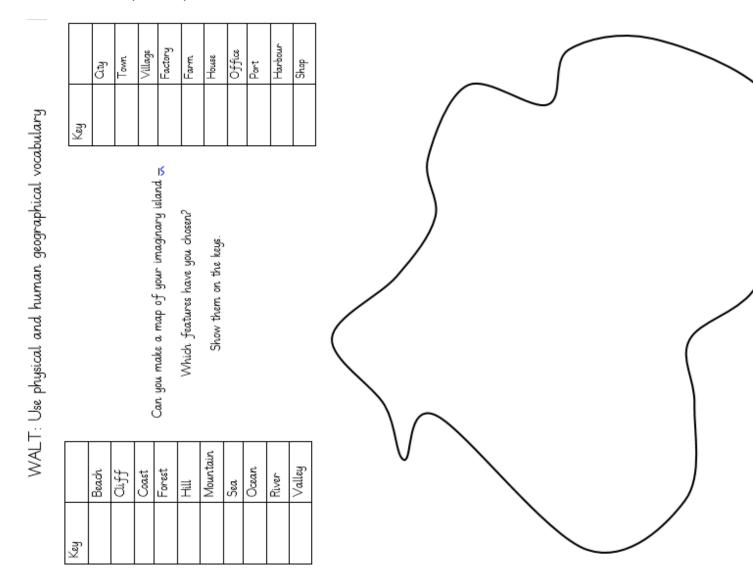




Hat C is

twice as tall as hat B.





Resource 16: Topic Map

Resource 17: Year 2 Comprehension

The Tortoise and the Hare

Once, there was a strong, young hare who bragged about how fast he could run.

The wise tortoise thought he was a show-off so he asked the hare for a race. The hare thought he would easily beat the tortoise.

All of the animals gathered at the finish line to see who would win.

As soon as the race started, the hare dashed ahead. After a little while, he stopped for a rest.

A.	X
-	
	2
all'	

"You are so slow, you will never win!" he said to the tortoise.

The hare leaned against a tree. "That tortoise will never beat me!" he laughed to himself. The hare closed his eyes and soon, he was asleep.

The tortoise walked slowly past the hare. He didn't give up until he got to the end of the race.

The animals cheered as they saw the tortoise. "Tortoise, you are the winner!" they shouted happily. The hare heard the cheering and woke up.



He ran as fast as he could towards the finish line, but it was too late. The tortoise had already crossed the line.

"It's not fair!" complained the hare. "We have to do the race again!" But this time, no-one listened to the hare.

Keep trying, even when things seem hard.

Questions

1. Which words are used to describe the hare in the first sentence? Tick two.
short
strong
thin thin
young
2. Why did the hare decide to stop for a rest?
because it was a sunny day
because he thought that the tortoise was so slow that he would never beat him
because his feet were hurting
3. Draw a line to complete the sentences. One has been done for you.
The tortoise walked slowly 🔨 the hare dashed ahead.
"It's not fair!" and woke up quickly.
As soon as the race started, complained the hare.
The hare heard the cheering past the hare.
 In the story, the tortoise is described as 'wise'. Tick one word which means the same as 'wise'.
funny
clever
angry
5. What is the moral of the story?

The Tortoise and the Hare