# COMPARING SWAVESEY AND THE AMAZON



WALT: identify key Human and Physical features including: village, farm, house, office, port, harbour, shop and river, sea, beach, cliff, valley, hill

We are comparing the area around Swavesey and the Amazon rainforest.

What will we see?

What HUMAN features will we find? What PHYSICAL features will we find?

## Around Swavesey



The village



#### The Pub

Where could you stay? Human features? Physical features?



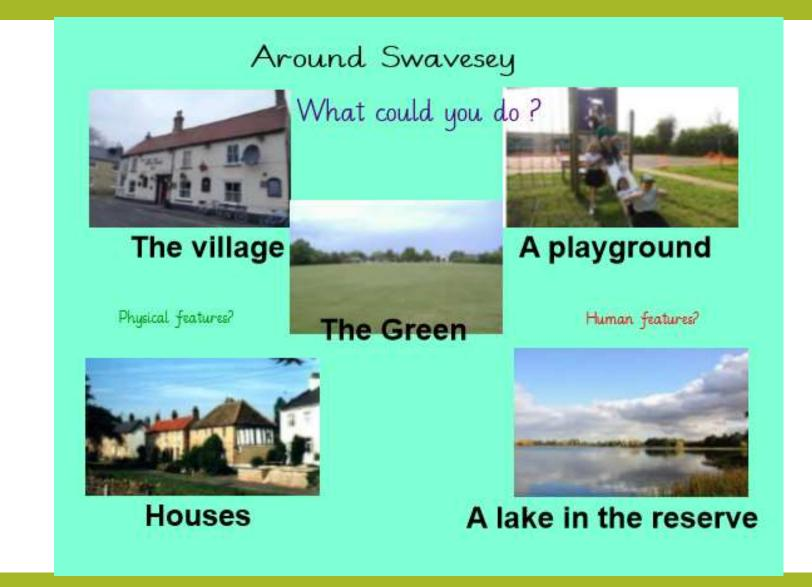
The windmill



Church



## **Our School**





# Around Swavesey

How would you get around?

Where could you buy things?

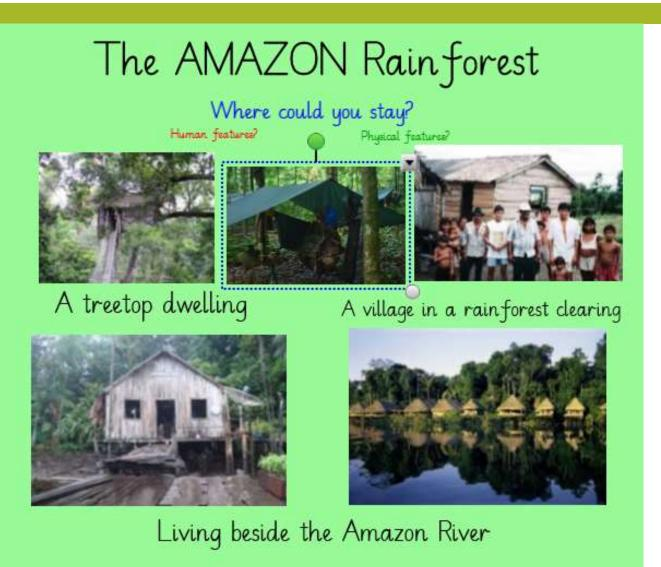


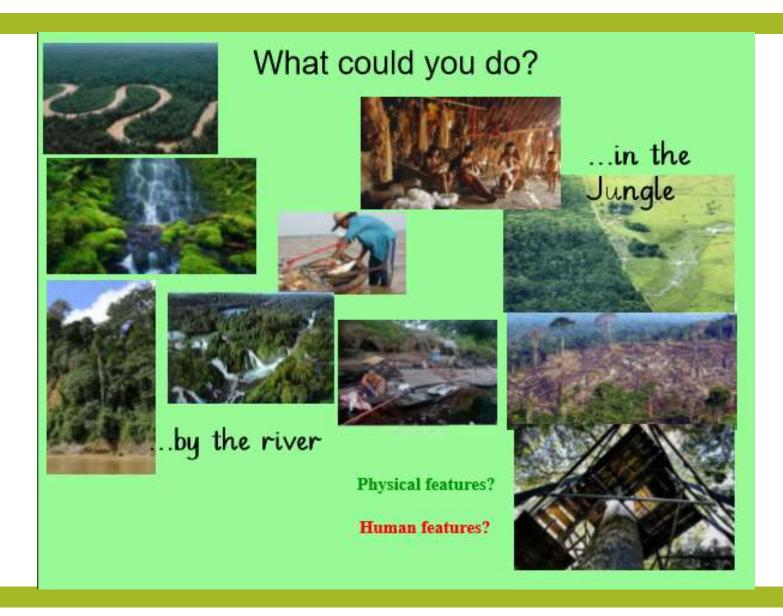














The rainforest is not all trees! Humans have built towns and cities right up to the edge.

WALT: Compare the physical features of Coll and Swavesey Your task ... mountain, beach, cliff, sea, coast, ocean, Then draw a picture of Swavesey and of the river, forest, valley, Amazon Rainforest area. hill. Can you use some of these words? Amazon Swavesey Rain forest The Rainforest has lots of trees · Swavesey has some trees · Few people live in the Amazon Rainforest · Swavesey has a lot of people living in There are beaches, cliffs, forest and rivers ٠ it. in the Amazon Swavesey has small green areas and a · The Amazon Rainforest has a very large lot of housing and roads.

river.

· Swavesey has a very small river